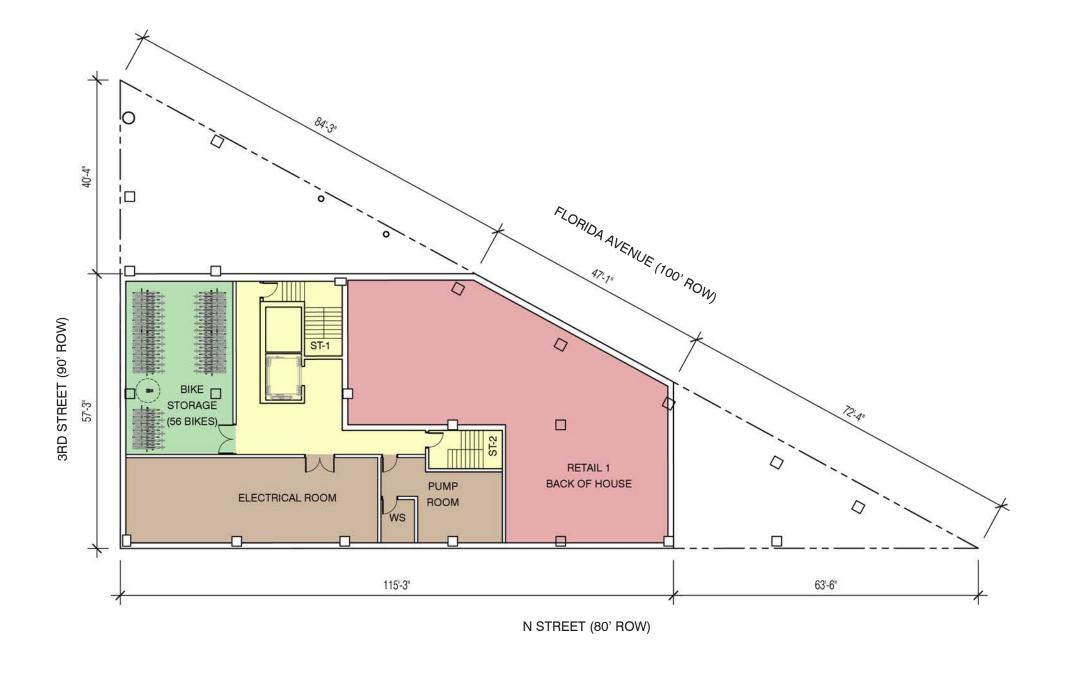


SCALE: 1" = 20'-0"

ARCHITECTURAL SITE PLAN



BUILDING PLANS AND LAYOUTS ARE SCHEMATIC.
 THE BUILDING FLOOR PLANS WILL BE FINALIZED WITH THE ISSUANCE OF BUILDING PERMITS.



KEY / LEGEND:

CORE & CIRCULATION

RETAIL

RESIDENTIAL

COMMON AREA

MECHANICAL & SERVICES

AREA

AREA EXCLUDED FROM FAR/
SHAFT/CHASE & MECH. UNDER 6'-6"

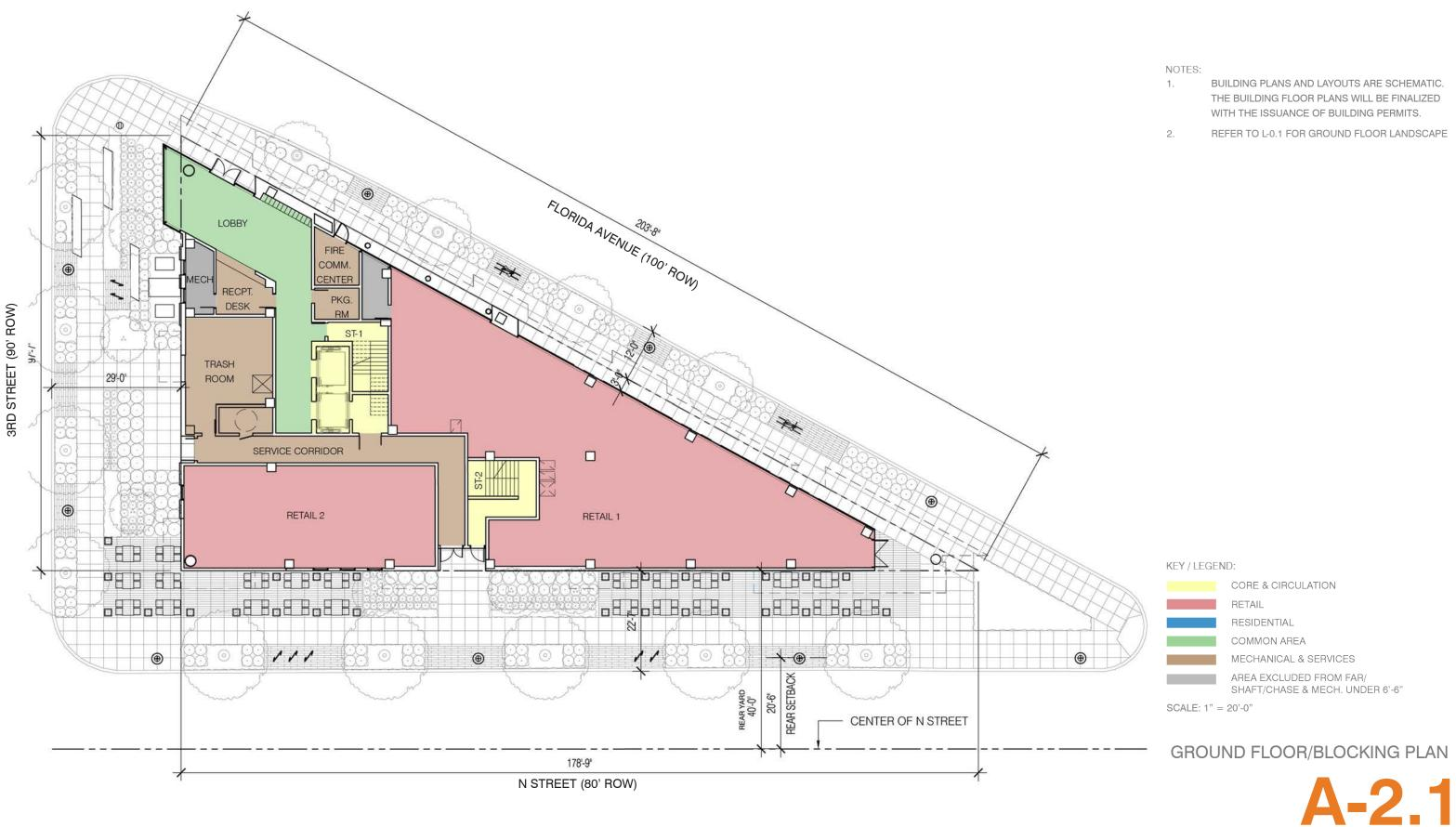
SCALE: 1" = 20'-0"



CELLAR PLAN

**A-2.0** 





Ċ

188 - -

(90' ROW)

3RD STREET

UNIT 2

**d** 

ST-1

UNIT 7 (IZ UNIT 507) MECH. ROOM

UNIT 6

UNIT 3 (IZ UNIT 403)

**COMMON CORRIDOR** 

FLORIDA AVENUE (100' ROW)

UNIT 5

N STREET (80' ROW)

178'-9"

# IZ UNIT TABLE

IZ UNIT	FLOOR	NET FLOOR AREA (SQFT)	GROSS FLOOR AREA (SQFT)
204	2ND	1,435	1,682
304	3RD	1,435	1,682
403	4TH	978	1,148
507	5TH	336	394
TOTAL		4,184	4,906

### NOTES:

BUILDING PLANS AND LAYOUTS ARE SCHEMATIC.
 THE BUILDING FLOOR PLANS WILL BE FINALIZED
 WITH THE ISSUANCE OF BUILDING PERMITS.



UNIT 4 (IZ UNITS 204 & 304)

KEY / LEGEND:

CORE & CIRCULATION

RETAIL

RESIDENTIAL

COMMON AREA

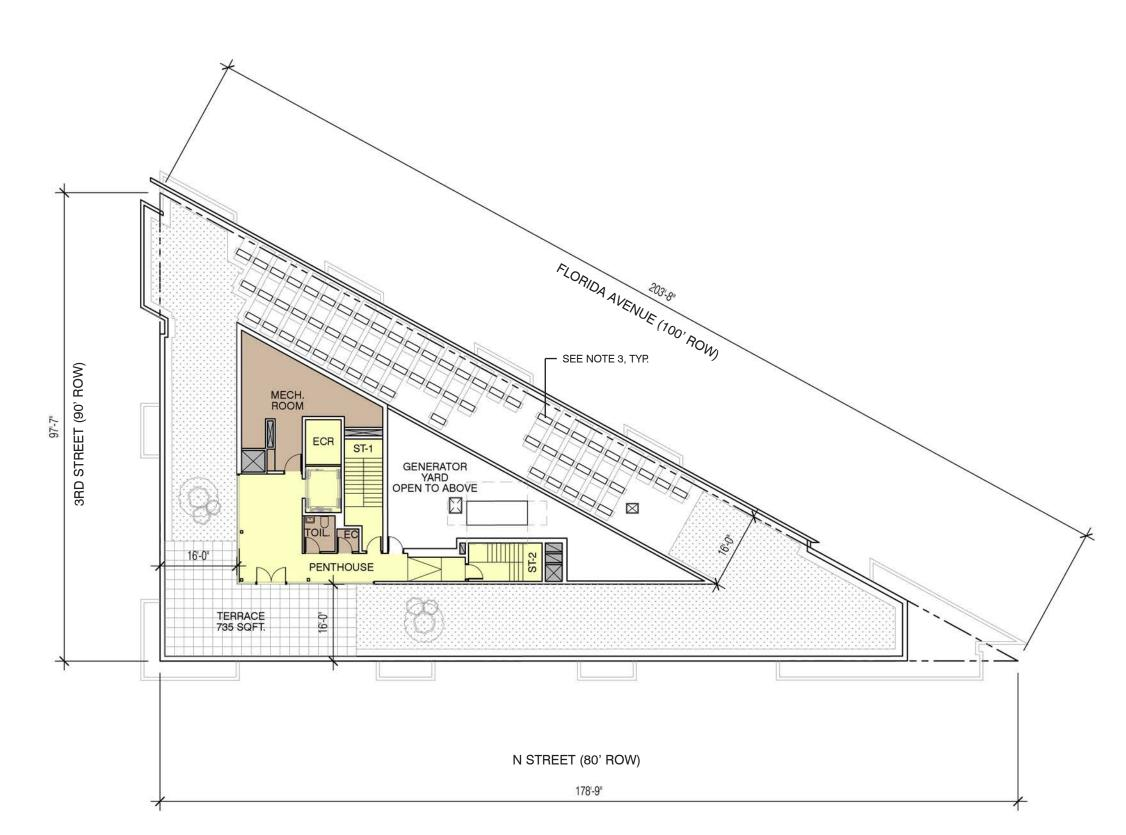
MECHANICAL & SERVICES

AREA EXCLUDED FROM FAR/
SHAFT/CHASE & MECH. UNDER 6'-6"

SCALE: 1" = 20'-0"

TYPICAL FLOOR PLANS: FLOORS 2-8

**A-2.2** 



- BUILDING PLANS AND LAYOUTS ARE SCHEMATIC.
  THE BUILDING FLOOR PLANS WILL BE FINALIZED
  WITH THE ISSUANCE OF BUILDING PERMITS.
- 2. REFER TO L-0.2 FOR ROOF TOP LANDSCAPE
- 3. ROOF CONDENSER UNITS, LESS THAN 4' IN HEIGHT.

# KEY / LEGEND:

CORE & CIRCULATION
RETAIL
RESIDENTIAL
COMMON AREA
MECHANICAL & SERVICES



AREA EXCLUDED FROM FAR/ SHAFT/CHASE & MECH. UNDER 6'-6"

SCALE: 1" = 20'-0"

PENTHOUSE FLOOR PLAN

**A-2.3** 

16'-0"

PENTHOUSE ROOF

3RD STREET (90' ROW)

FLORIDA AVENUE (100' ROW)

MAIN ROOF

N STREET (80' ROW)

178'-9"

# NOTES:

- BUILDING PLANS AND LAYOUTS ARE SCHEMATIC. THE BUILDING FLOOR PLANS WILL BE FINALIZED WITH THE ISSUANCE OF BUILDING PERMITS.
- REFER TO L-0.2 FOR ROOF TOP LANDSCAPE
- ROOF CONDENSER UNITS, LESS THAN 4' IN HEIGHT.



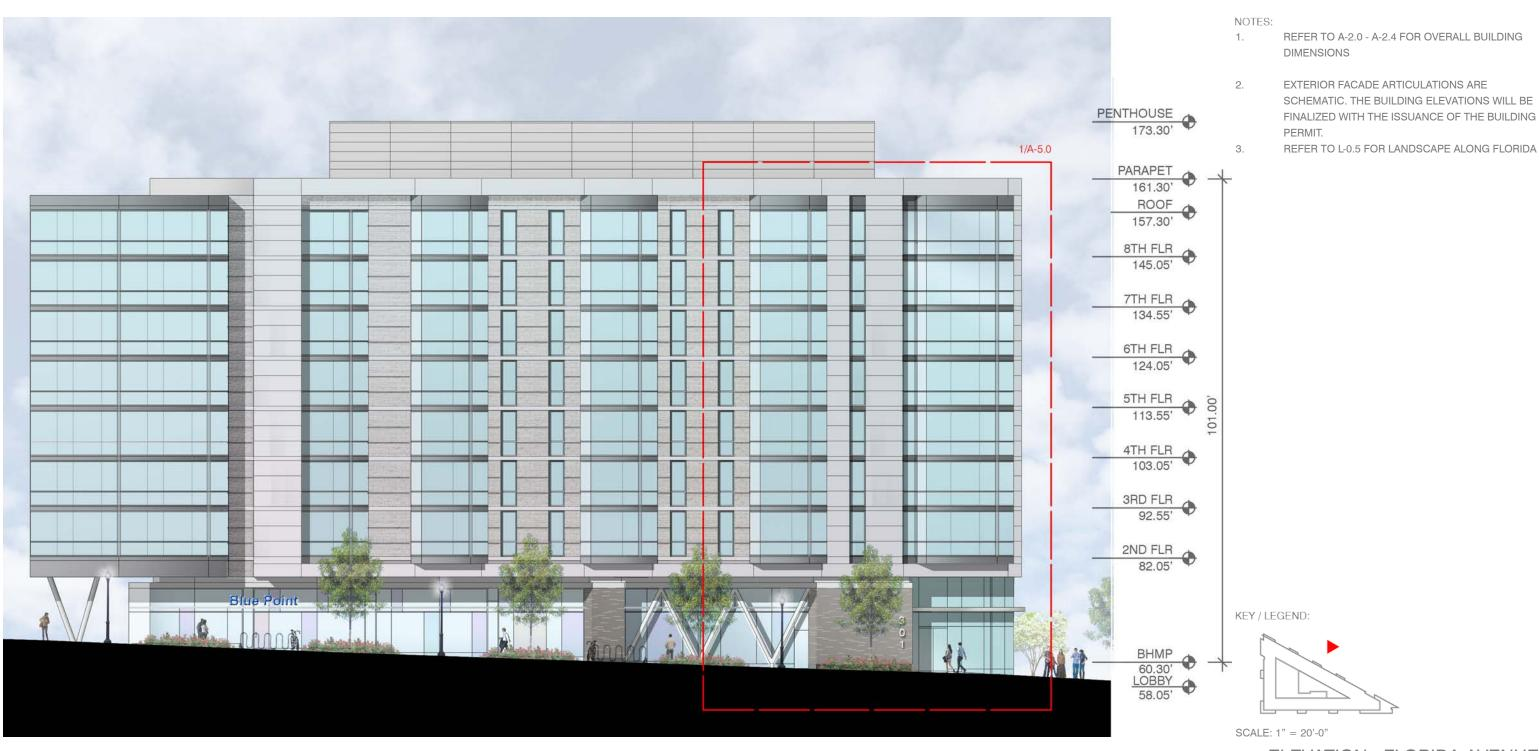
MECHANICAL & SERVICES

AREA EXCLUDED FROM FAR/ SHAFT/CHASE & MECH. UNDER 6'-6"

SCALE: 1" = 20'-0"

**ROOF PLAN** 





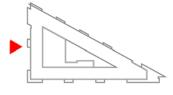
**ELEVATION - FLORIDA AVENUE** 

**A-3.0** 



- 1. REFER TO A-2.0 A-2.4 FOR OVERALL BUILDING DIMENSIONS
- 2. EXTERIOR FACADE ARTICULATIONS ARE SCHEMATIC. THE BUILDING ELEVATIONS WILL BE FINALIZED WITH THE ISSUANCE OF THE BUILDING PERMIT
- 3. REFER TO L-0.6 FOR LANDSCAPE ALONG 3RD

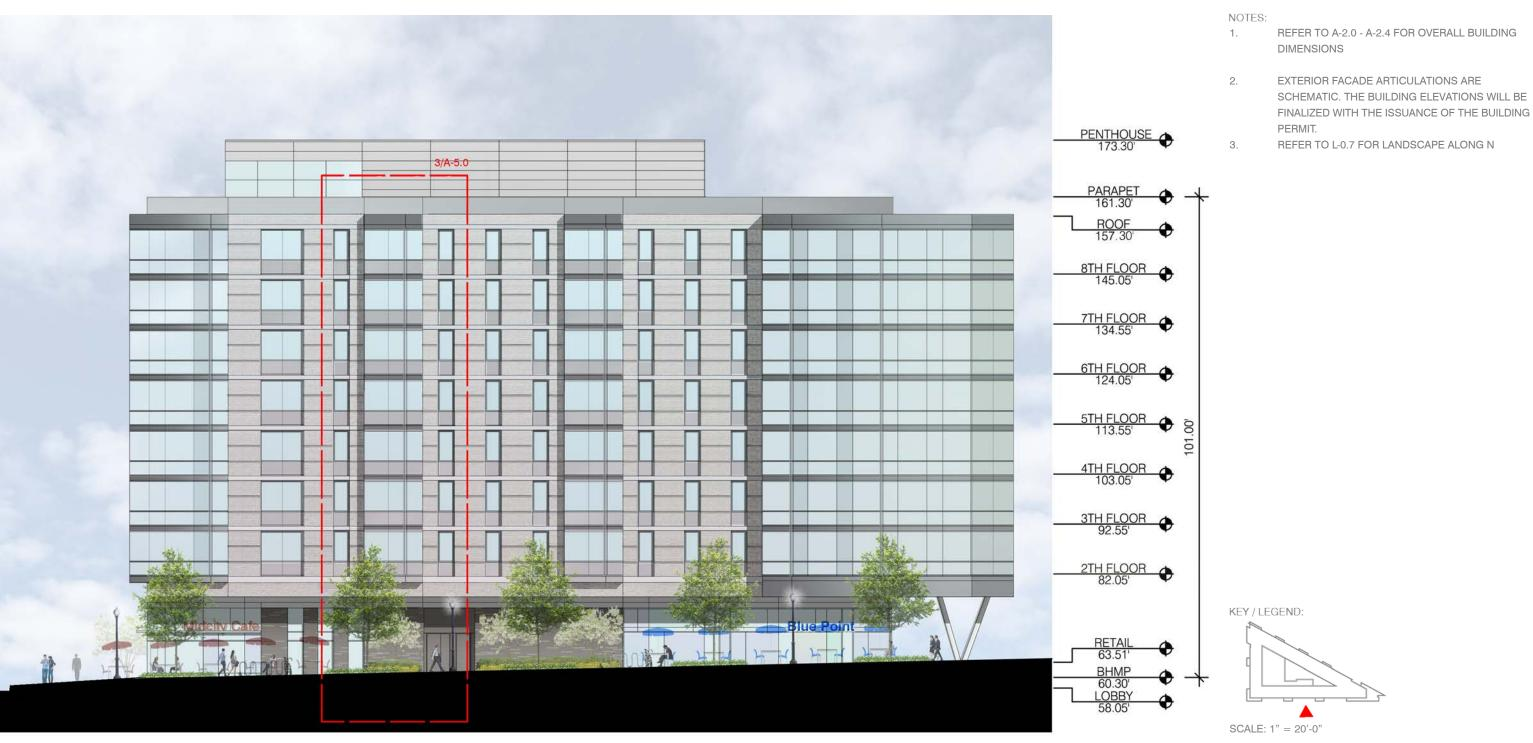
KEY / LEGEND:



SCALE: 1" = 20'-0"

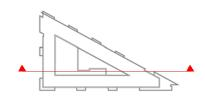
**ELEVATION - 3RD STREET** 

**A-3.1** 



**ELEVATION - N STREET** 

BUILDING PLANS AND LAYOUTS ARE SCHEMATIC.
 THE BUILDING FLOOR PLANS WILL BE FINALIZED WITH THE ISSUANCE OF BUILDING PERMITS.



# KEY / LEGEND:

CORE & CIRCULATION

RETAIL

RESIDENTIAL

COMMON AREA

MECHANICAL & SERVICES

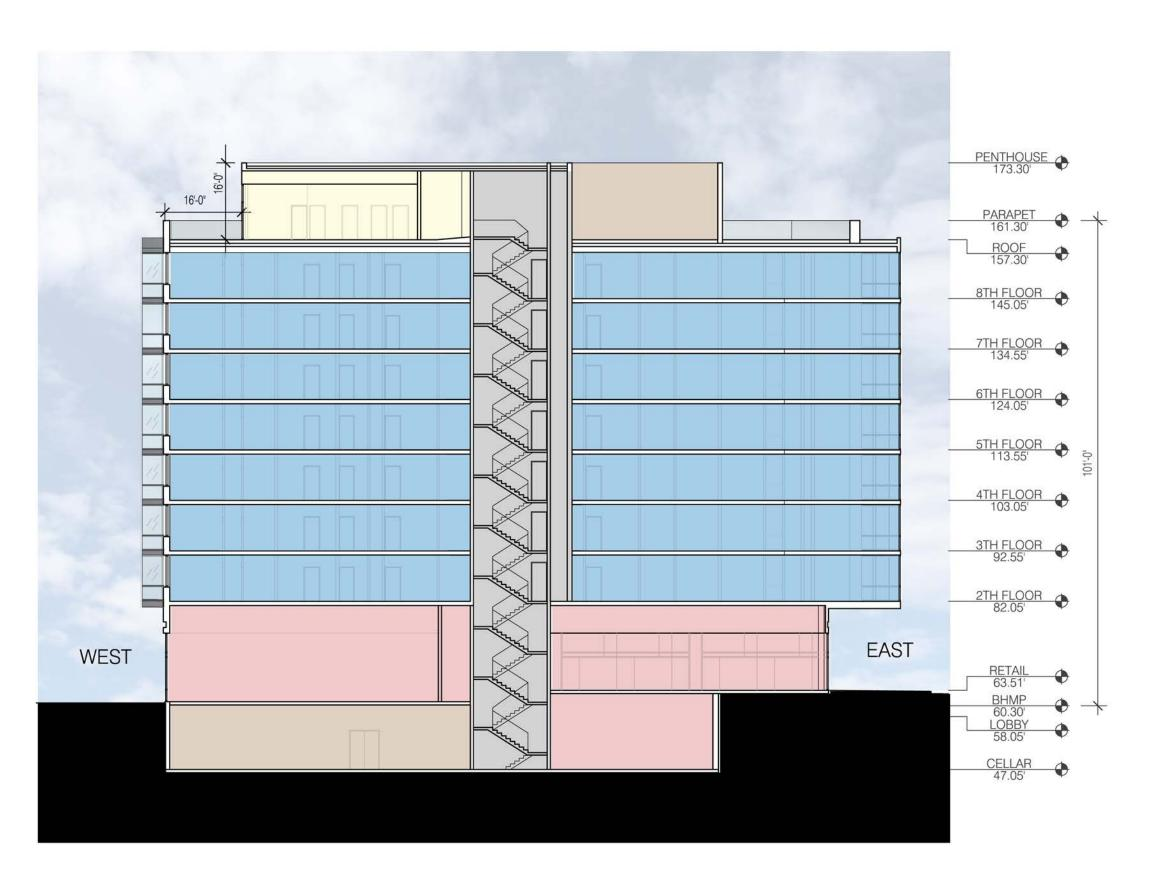
AREA EXCLUDED FROM FAR/

SCALE: 1" = 20'-0"

EAST - WEST BUILDING SECTION

SHAFT/CHASE & MECH. UNDER 6'-6"

**A-4.0** 

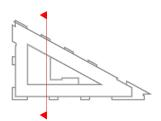


02.22.16



# NOTES:

BUILDING PLANS AND LAYOUTS ARE SCHEMATIC.
 THE BUILDING FLOOR PLANS WILL BE FINALIZED WITH THE ISSUANCE OF BUILDING PERMITS.



# KEY / LEGEND:



SCALE: 1" = 20'-0"

# NORTH - SOUTH BUILDING SECTION





# ENLARGED ELEVATION FLORIDA AVENUE



2. ENLARGED ELEVATION 3RD STREET



3. ENLARGED ELEVATION N STREET



### NOTES:

- 1. REFER TO A-2.0 A-2.4 FOR OVERALL BUILDING DIMENSIONS
- 2. EXTERIOR FACADE ARTICULATIONS ARE SCHEMATIC. THE BUILDING ELEVATIONS WILL BE FINALIZED WITH THE ISSUANCE OF THE BUILDING PERMIT.

MATERIAL LEGEND

. SWISS PEARL



. COMPOSITE METAL PANEL



CEMENTITIOUS COMPOSITE MATERIAL



BRICK VENEER 1



BRICK VENEER 2



F. PRECAST CONCRETE



G. STONE VENEER



H. NICHIHA



ENLARGED ELEVATIONS/MATERIALS

A-5.0



















BUILDING PRECEDENTS











RETAIL PRECEDENTS





FLORIDA AVE STREET VIEW





3RD & N STREET VIEW